SELECTION GUIDE WORKSHEET BELLOWS AND COVERS

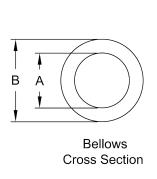
Name			Title			
Address			-			
			_ Email _			
Standard bellows are available	for Jovce/Davtor	n Jacks and Actua	ators. If you need additional info	ormation contact Joyce/Dayton.		
Bellows Shape			Bellows Will Be Used To			
Round	☐ C-Shape		☐ Machine Screw ☐ Hydraulic Cylinder Rod			
☐ Square/Rectangle	☐ U-Shape		☐ Ball Screw	☐ Pneumatic Cylinder Rod		
☐ Curtain	_ 0 0		☐ Guide Rods ☐ Other			
			☐ Slides or Ways			
Bellows Attachment First En	nd					
Mounting Shape	Mounting St	yle	Collar Details	Flange Details		
Round	\square Collar		☐ Diameter	☐I.D. Dimension		
☐ Square/Rectangle	☐ Flange		☐ ——Length	O.D. Dimension		
☐ Curtain				☐ ———Bolt Circle		
☐ Other				☐Flange Plate		
Bellows Attachment Second	End					
Mounting Shape	Mounting St	yle	Collar Details	Flange Details		
Round	☐ Collar		☐Diameter	☐ I.D. Dimension		
☐ Square/Rectangle	\square Flange		☐Length	O.D. Dimension		
☐ Curtain				☐Bolt Circle		
☐ Other				☐Flange Plate		
Diameter To Be Covered	Mounting O	rientation	Extended Dimension	Retracted Dimension		
□ inch	☐ Vertical		□ inch	□ inch		
□mm	☐ Horizontal		mm	□mm		
Environmental and Other Co	nsiderations					
Temperature	Environmen	t	Application Factors			
□ +° F to° F	☐ Dust	☐ Dirt	☐ Vegetable or Animal Oils, Weather, Abrasion			
□ +° C to° C	\square Sand	☐ Water	☐ Ozone, Acids, Vegetable	or Animal Oils, Abrasion		
	☐ Oil ☐ Outdoor		☐ Weather, Mildew			
	☐ Wash Dow	n	☐ Weld Splatter, Flame			
			☐ Most Chemicals			
Other Options						
\square Tabs to stabilize long vertical bellows			☐ Internal guides for long horizontal bellows			
☐ Zippered bellows for replacement or when access to machinery is limited			☐ Grommets for vertical or horizontal guide wires			
Design Tips						
Please include a drawing alon	g with your wor	ksheet submissio	on.			

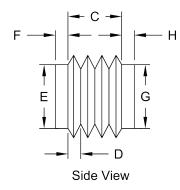
- 1. Design and order equipment with the bellows in mind to maximize extended travel and minimize retracted distances.
- 2. Allow room for the retracted bellows in your overall design. Adding bellows increases the space required.
- 3. Zippered bellows will increase closed dimensions, but they make bellows replacement/installation possible when machines cannot be disassembled.

SELECTION GUIDE WORKSHEET BELLOWS AND COVERS

Select the style of bellows or cover needed and add dimensions to the corresponding chart. The diagrams below depict the common configurations but other options are available. To order C-shaped, curtain, or platform skirt bellows, contact Joyce/Dayton or visit us online. Custom bellows are also available.

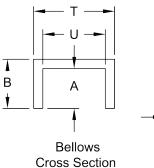
Round Bellows

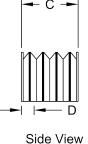


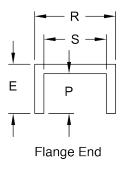


Round Bellows (Sewn Construction)				
(A)	Bellows I.D.	(E)		Collar ID
(B)	Bellows O.D.	(F)		Collar Length
(C)	Extended Length	(G)		Collar ID
(D)	Retracted Length	(H)		Collar Length

U-Shaped Way Covers

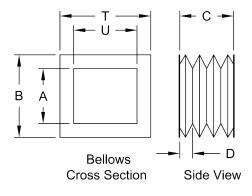


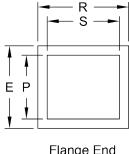




U-Shaped Way Cover (Sewn Construction)					
(A)		Bellows Inside Height	(P)		Flange Inside Height
(B)		Bellows Outside Height	(R)		Flange Outside Width
(C)		Extended Length	(8)		Flange Inside Width
(D)		Retracted Length	(T)		Bellows Outside Width
(E)		Flange Outside Height	(U)		Bellows Inside Width

Square or Rectangular Bellows





Flange End

Square or Rectangular Bellows (Sewn Construction)					
(A)		Bellows Inside Height	(P)		Flange Inside Height
(B)		Bellows Outside Height	(R)		Flange Outside Width
(C)		Extended Length	(8)		Flange Inside Width
(D)		Retracted Length	(T)		Bellows Outside Width
(E)		Flange Outside Height	(U)		Bellows Inside Width